IOT BASED URBAN WASTE MANAGEMENT CONTROL SYSTEM

¹M GOVIND RAJ, ² B HARIKRISHNA, ³ M THIRUPATHI

¹Assistant professor, Dept. of Electronics and Communication Engineering, St. Martin's Engineering College, Hyderbad-500100, Telangana, India

²Professor, Dept. of Electronics and Communication Engineering, St. Martin's Engineering College, Hyderbad-500100, Telangana, India

³ Research Scholar, Dept. of Electronics and Communication Engineering, Shri Jagdishprasad Jhabarmal Tiberwala University, Churela, Rajasthan, India

ABSTRACT

The expansion of waste age has been viewed as a noteworthy test to enormous urban focuses worldwide and speaks to a basic issue for nations with quickened populace development in urban areas. In order to improve the way in which strong wastes are handled, the IoT Internet and distributed computing provide plausibility for mechanization through cyberphysical frameworks. A survey on waste management models accessible in writing is currently conducted in depth in view of IoT requirements. Right now, the Internet-dependent management system is being proposed which allows civil organizations, by providing time and resources, to track dustbin status remotely via web servers and clean up urban areas. After the trash has been loaded at its maximum level, the waste management division transmits an warning message through the GSM module, so that the office can send the waste collection vehicle to different sites to store the garbage. The investigation helps in perceiving the brilliant trash the executive's frameworks that can be utilized to make the city perfect and sterile.

1. INTRODUCTION

In the perspective of the utilization of IoT in adept urban frameworks, waste the board is a significant zone that is commonly tended to. As people is reliably growing, continually waste is made very much arranged in the condition. In any case, one of the key troubles in urban areas is the delicacy to effectively manage these wastes. Supervision waste management methods are distinctly mandatory and require a great deal

of human effort or intercession. Therefore, some governments or affiliates are unable to control and track the effective waste times in urban areas and instead people are forced to live in horrible conditions. It is important, as well, to keep the impact on the definition of the comprehensive program and the image of the entire city in an ideal position. For example, the IoT Interface Network, the Lower-Power Wide Area (LPWAN) Long Range (LoRa), has increased as needed with impediments of the intercession of human beings in monitoring waste problems in urban frameworks. LoRa is a remote IoT movement that is not permitted in the mechanical, legal, service and supporting radio band (ISM) for long time. Low force and used radio spectrum has run since long time. It is considered to be shrewd, discard redundant tools, eliminate future system batteries, boost implementation, program and enhance heterogeneous contraptions of that type. LoRa has created a few IoT-associated contours in the urban waste ties. These systems have its own one of a kind remarkable arrangement, operational approach, characteristics and deficiencies.

As indicated by Allied Market Research, Portland, Oregon [1], squander the board overall is relied upon to develop at a yearly pace of 6.2% by 2023, with more prominent development in the rising Asia Pacific area. In Europe, this division developed by over 30% in 2016 and development is relied upon to keep on quickening because of the nearness of cutting edge framework and the popularity of a few intrigued areas.

Right now, there are expanding activities by legislative and open experts corresponding to

squander the board to productively improve the assortment and clever removal of waste created by a city. These are as of now considering the quickened pace of urbanization worldwide and the development of the mechanical segment, and the assembling and social insurance ventures that are probably going to deliver a lot of waste and would already be able to be productively treated by brilliant administration. Besides, development of foundation offices and a rising reception of cutting edge squander the executives frameworks in creating economies with the objective of utilizing practical and sit around idly removal strategies ought to decidedly affect the development of savvy the executives of waste.

The incredible forerunner of mechanical improvement that has prompted developments in the waste administration area is without a doubt the development of the Internet [2]. The Internet has changed the world and offers a global network. As a result, the Internet of Things (IoT)[3] often encourages tremendous improvements, and talks about the Internet's future period (i.e. the fourth industrial revolution) which has now grown into an internet.

The Smart residue boxes are connected to the cloud in our system to collect the data from the sophisticated dustboxes. In the years that follow there has been a significant increase in the population that contributes to progressive waste removal. Therefore it is important to avoid spreading any destructive sicknesses within a valid waste management system. Treat the bright receivers by testing their status and taking the option in the same way. Dustboxes are also located in the City or on campus. These dustbins are linked with small-scale control system and the IR and RF sensors. The dustbins are linked with small-scale control frames. Where the IR sensor recognizes residue levels in a bins and transmits signs to a small scale controller, a similar sign is encoded and transmitted by an RF transmitter and is obtained and decoded by a Central System RF beneficiary (Intel Galileo)..

2. LITERATURE SURVEY

[2] they reached an important point. The creators of this arrangement made reuse and use methodologies necessary to reduce the interest in the raw materials and to reduce the quantity of waste to the disposals. It is important that cultural concerns about the expanded rate of use and waste production are grasped.

[3] At the moment it is suggested that we present an integrated structure coupled with a coordinated mechanism for the identification of radio frequencies, the global location system, the general package service, geographical information network and web camera, which will tackle the issue of high waste.

Surapaneni et al (2018) has expressed that the civil organizations are entirely subject for appropriate administration of waste in their separate urban communities with regards to India. Be that as it may, the vast majority of the specialists are not fulfilling their obligation to offer compelling methods for taking care of the waste age at source, shipping, gathering and waste removal. In view of this inadequate waste assortment, the gathered waste is constantly incorporated with excreta of creatures and people in the channels and obligated for streets flooding during downpours, reproducing of creepy crawlies and finally bringing about spreading different illnesses.

A "Gifted Recycling Bin" possibility was suggested by MohdHelmyAbdWahab et al. to use RFID engravings to detect a denial person's character. It is unwise to assume, however much each person can pass on his/ her RFID card, at whatever point he or she needs to build a kind of waste in a garbage holder, to complete the structures based on the RFID (or any ID card based on it). Moreover, the device has no plan to transfer the data to the cloud.

Sherly et al (2018) have reported that a strong waste management system is generated every day and by 2025 the technologies and decisions to deal with the waste will expand rapidly and ultimately viable. Kumar et al (2016) followed a method of fair management of waste. The internet of ready-to-use stuff is used to provide local officials with the warning signal. In order to determine the waste level of dustbin, Arduino UNO is interlinking with the ultrasound sensor (Anwar et al, 2018).RFID is being used to validate the dustbin's personality. The Web server is connected with the Android application for contact between the metropolis officer and the truck closing officer to collect the trash (Pawar et al, 2018). Several methods were used

to squander the board to make it more professional and bright. The ultrasonic sensors that predict the degree of abuse of dustbin is appending to each waste receptor (Sharma et al, 2018).

Prajakta et al. suggested a balanced waste management network, a data collection mechanism that is subject to photo orchestrating and GSM module. In order to do this, the device uses a camera which is mounted at each location where waste is collected near the base of the waste holder of a stack cell sensor. The camera should take an overview of the rejected holder continuously in this situation, while the stack cell sensor selects whether it's complete or unfilled. Alternatively, a rim level is set to separate the camera and weight sensor implications. The controller transmits a message for the GSM module to the correct ace precisely when the edge is boiled to the correct ace that it is complete and built. The controller The whole vehicle of the waste chronicle is sensibly dispatched with a robot to collect the rejection.

3. TYPES AND METHODS OF WASTE DISPOSAL

The trash created by different fragments of society can be arranged by its sythesis (physical qualities) and goal. This order is major since it encourages the specific assortment, the reusing, and the meaning of the most fitting objective. These strong squanders disposed of by urban districts speak to an exceptionally heterogeneous volume of issue, just as a progressively homogeneous heap of modern and emergency clinic squander. As of now, a particular assortment is the reason for legitimate waste administration and the essential technique received the world over when the objective is reusing. For a waste administration framework dependent on IoT, it is imperative that characterization is done already, so explicit holders for each waste kind ought to be thought of.

For instance, the assortment of strong waste, in London, is finished by the necessities of specific assortment. It utilizes trash sacks or distinctive hued holders, for example, dangerous waste in red; medical clinic squander in yellow; emergency clinic squander after purification in blue; dark family unit squander; glass bottles are separated into green, dark, earthy colored gatherings, as per their sorts and hues, and set in various compartments. At that point, the various sorts of considered waste are portrayed as follows:

_ Organic Waste. It is the trash gotten from natural waste. They are created for the most part in living arrangements, cafés, and business foundations that work with nourishment. They should be isolated from different sorts of waste since they are for the most part bound to city landfills.

_ Recyclable Waste. It is all the waste that can be utilized during the time spent change to different components or in the production of crude materials. It is produced in habitations, organizations, and ventures, and should be isolated with the goal that the specific assortment groups assemble and afterward convey to conclusive preparing in cooperatives and reusing organizations.

_ Industrial Waste. They are the deposits, fundamentally strong, beginning during the time spent creation at ventures. It is typically made by extras out of crude materials bound for reusing or reuse in the mechanical procedure.

_ Hospital Waste. It is the waste begun in emergency clinics and clinical centers and can introduce defilement and transmit ailments to individuals that come into contact with it. It ought to be treated by built up measures, with all conceivable consideration. This sort of waste is proposed for organizations spend significant time in the treatment of such waste, where it is generally burned.

_ Commercial Waste. It is the one created by business foundations, for example, apparel stores, toys, and machines. This waste is as a rule for reusing.

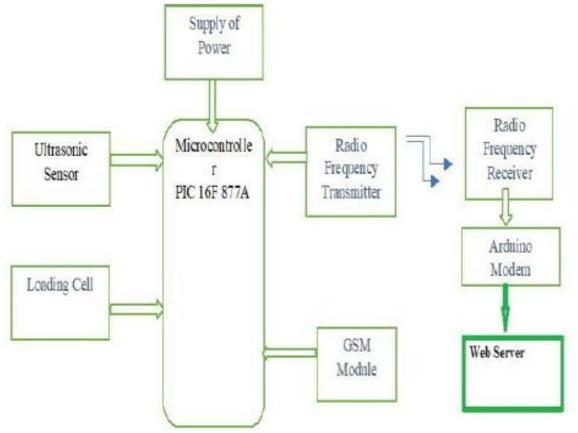
_ Green Waste. The material outcomes, fundamentally, from the pruning of trees, branches, trunks, barks, and leaves that fall in the roads. Since it is natural issue, it could be utilized for treating the soil and creation of natural compost. _ Electronic Waste. This is the waste created by the removal of shopper hardware items that do not work anymore or have gotten out of date. For removal, there are fitting spots, for example, organizations and cooperatives that work in the territory of reusing. They send this loss in a manner that doesn't make harm nature.

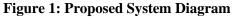
_ Nuclear Waste. The one is produced, fundamentally, by atomic plants. It is a profoundly hazardous waste since it is a radioactive component and ought to be treated by severe wellbeing norms.

4. METHODOLOGY AND MATERIALS

The web related things and the web gadgets can often be checked by the web is often called the Internet of Things. The dustbins are now stored

at different places. The informed clean dustbin is connected to the web to obtain the current status. Two ultrasonic sensors are positioned more at a remarkable point of the dustbin in order to preserve a strategic distance from the wrong estimation stage. The weight sensor is placed on the base of the dustbin and is also attached to the controller to detect waste in the basin. The sensors send the signals to the controller and the recurring transmitter radio covers the information from the PIC microcontroller and passes it to the Arduino network, the receivers of the information and transmits it to the Arduino Ethernet Shield computer recurring authority. Arduino Ethernet collects data and transfers through the Ethernet shield to the online website. The following figure illustrates the structure model proposed:





The ultrasonic sensor is used from the above figure to confirm the level of the dustbin to assess if it is filled or full when the heap cell tests for the trash weight in the dustbin and whether or not the limit on the edge has been reached. The calculation has developed which confirms the degree of filling persistently and on the off chance that the dustbin is filled to its most extreme level, at that point a sign exists on LCD show. Likewise, the encoded sign will be moved by radio recurrence transmitter. The GSM module has a basic influence in the trash checking framework since it can send the messages to the required specialists according to the application. The winner of the radio recurrence secures data with the Ethernet shield. On the website with associations through the Ethernet shield, the dustbin status appeared.

MATERIAL

i. 8051 Microcontroller

Right now, 8051 microcontroller is utilized for perusing sensor information and handling the acquired information from the sensor and similar information are transmitted remotely to the Central System utilizing RF Transmitter (Intel Galileo microcontroller).

- Made by Intel in 1981
- A 8-piece, single-chip microcontroller streamlined for control applications
- 128 bytes RAM, 4096 bytes (4KB) ROM, 2 clocks, 1 sequential port, 4 I/O ports

• 40 pins in a double in-line bundle (DIP) design.

ii. IR Sensor

The IR sensor is used to assess whether or not the dustbin is full in the dustbin. The IR sensor consists of the manufacturer, the identifier and the associated hardware. Two parts provide the circuit needed to construct an IR sensor: the producer circuit and the receiver circuit.

The maker is an IRLED, and the Finder is basically an IRLED which is touchy to the IRLight at a frequency close to the IRLED.When the IR light falls on the photodiode, its interference and its yield voltage are correspondingly different from the IR light. It is the basic operating principle of the IR sensor.

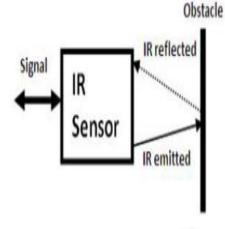


Fig 2. IR Sensor working iii. RF Module

This transmission system for radio recurrence (RF) uses the Amplitude Shift Keying (ASK) with the transmitter / recipient pair (Tx / RX), which works at 434 MHz Sequential information is collected and transmitted to you via RF.

The signals transmitted are separated from the source of the transmission by the receiver module. In particular, the system provides for one route for the transmission and the set of two hubs. In sequential sign arrangement, the encoder switches over the same quantities (from the remote switching). These signs are moved to the point of collection sequentially via RF.Following the RF beneficiary, the decoder is used to unwrap the sequential device and recover the first signals. These outputs are displayed on LEDs.

iv. Intel Galileo Gen2

Intel concentrates on supplying its position with definitive processors, sheets and computers. Intel's key work is the presentation of the Intel Galileo and Intel Galileo Gen 2 sheets, perfect for Arduino headers and reference APIs. By the end of the day, all source code and equipment schedulings are available on the internet, and can be accessed, used and changed. Intel Galileo sheets are open source and open equipment.

EXPECTED RESULTS




Fig 3. Central Server system(Intel Galileo)




Figure 4: Smoke sensor

DUS	T BIN 1	
แหล	STATUS	
0	Normal	
DUST BIN 2		
LEVEL	STATUS	
1	FULL	

Fig 5. Information access Client/Browser

CONCLUSION

In this context the data from any wise bucket of dust can be gathered from wherever and whenever a person cares, and he/she can make a choice in the same way. We have made a continuous waste management system through the use in skilful waste bin to test the filling level of shrewd dust bins. The cost savings, increased infrastructure and convincing use of keen dustbins should be possible by introducing this proposed system. This investigation builds up the web of things common sense dependent on the administration and assortment of strong waste for savvy city. The programmed detecting framework is planned utilizing load cell and ultrasonic sensor to give a programmed and proficient status of dustbin checking framework. There is a superior extension for development in calculation which blends the working state of receptacles, its status, and impression of burden status and time edge. The proposed framework guarantees the dustbin cleaning when the degree of trash meets its most extreme.

REFERENCES

1. Zanella, S.M., N. Bui, A. Castellani, and S.M. Lorenzo Vangelista, and M. Zorzi. *Internet of Things for Smart Cities*. IEEE Internet of Things Journal, Feb. 2014

2. Godfrey A. Akpakwu, Bruno J. Silva, Gerhard P. Hancke, and Adnan M. Abu-Mahfouz, "A Survey on 5G Networks for the Internet of Things: Communication Technologies and Challenges," *IEEE Access*, vol. 5, no. 12, pp. 1-29, 2017, doi: 10.1109/ACCESS.2017.2779844

3. A.M. Abu-Mahfouz and G.P. Hancke, "Localised Information Fusion Techniques for Location Discovery in Wireless Sensor Networks," *International Journal of Sensor Networks (IJSNET)*, vol. 26, no. 1, pp. 12-25, 2018. **DOI:** 10.1504/IJSNET.2017.10007406

4. T.D. Ramotsoela, A.M. Abu-Mahfouz and G.P. Hancke, "A Survey of Anomaly Detection in Industrial Wireless Sensor Networks with Critical Water System Infrastructure as a Case Study," *Sensors*, vol. 18, no. 8: 2491, pp. 1-24, 2018. Doi: https://doi.org/10.3390/s18082491

5. Sean W. Pritchard, Gerhard P. Hancke, A.M. Abu-Mahfouz, "Security in Software-Defined Wireless Sensor Networks: Threats, challenges and potential solutions," in IEEE 15th International Conference of Industrial Informatics, 24-26 July, Emden, Germany, pp. 168 – 173, 2017

6. H.I. Kobo, A.M. Abu-Mahfouz, G.P. Hancke, "Fragmentation-based Distributed Control System for Software Defined Wireless Sensor Networks," IEEE transactions on industrial informatics, in press, 2018. DOI: 10.1109/TII.2018.2821129

7. Emmanuel U. Ogbodo, David Dorrell and A.M. Abu-Mahfouz, "Cognitive Radio Based Sensor Network in Smart Grid: Architectures, Applications and Communication Technologies," *IEEE Access*, vol. 5., no. 9, pp. 19084-19098, 2017, DOI: 10.1109/ACCESS.2017.2749415

8. N. Ntuli and A. M. Abu-Mahfouz, "A Simple Security Architecture for Smart Water Management System," *ProcediaComput. Sci.*, vol. 83, no. 4, pp. 1164–1169, 2016. (ISSN: 1877-0509, doi: 10.1016/j.procs.2016.04.239)

9. S.V. Kumar, T.S.K., A.K.K.a.M.M., and 'Smart garbage monitoring and clearance system using Internet of Things', IEEE International Conference on Smart Technologies and Management for Computing, Communication, Controls, Energy and Materials (ICSTM), 2017

10. M.A.B. Abdullah, N. MohdYusof, A.Z., Jidin, M.L., Rahim, S.Z., Abd Rahim, M.E., Muhammad Suandi, M.N., Mat Saad, and M.F. Ghazali: 'Smart Garbage Monitoring System for Waste Management', MATEC Web of Conferences, 2017, 97.

11.Praveen., P and Ch. Jayanth Babu. "Big Data Clustering: Applying Conventional Data Mining Techniques in Big Data Environment." (2019).Innovations in Computer Science and Engineering, Lecture Notes in Networks and Systems 74, ISSN 2367-3370, https://doi.org/10.1007/978-981-13-7082-3_58 Springer Singapore.

12.B. Rama, P. Praveen, H. Sinha and T. Choudhury, "A study on causal rule discovery with PC algorithm," 2017 International Conference on Infocom Technologies and Unmanned Systems (Trends and Future Directions) (ICTUS), Dubai, 2017, pp. 616-621.doi: 10.1109/ICTUS.2017.8286083.

13.R Ravi Kumar M Babu Reddy P Praveen,"An Evaluation Of Feature Selection Algorithms In Machine Learning" International Journal Of Scientific & Technology Research Volume 8, Issue 12, December 2019 ISSN 2277-8616,PP.2071-207

14.P. Praveen, B. Rama and T. Sampath Kumar, "An efficient clustering algorithm of minimum Spanning Tree," 2017 Third International Conference on Advances in Electrical, Electronics, Information, Communication and Bio-Informatics (AEEICB), Chennai, 2017, pp. 131-135.doi: 10.1109/AEEICB.2017.7972398